

1AR208

Other models in this range: MAR 78 - MAR 108 - MAR 128 MAR 308 Compact versions:

MAR 56 - MAR 76 - MAR 106 - MAR 126 MAR 206 - MAR 306

Scale Ice Maker Units up to 1850 kg



ABS Ice Chute Covermar: sold separately.



Gear box protection (hall effect)



Pullevs & belt system allows to modify ice thickness



MAR 208+RBC STAND




MAR 208+UBH2250 (sold separately)





MAR 208+B4600 (sold separately)





(sold separately)

MAR 208+SIS1350 (sold separately)

MAR 208+ITS3250 (sold separately)

This product qualifies for the following listings:











Features

- Daily production up to 1850 kg in 24 h (@ 1 mm. ice thickness).
- Scale ice machine, in "split system" version; evaporator only.
- Storage bin not supplied, to be purchased separately.
- To be connected to condensing unit or central cooling system (low temperature).
- AISI304 stainless steel evaporator and ice scraper blade.
- Redesigned evaporator compartment end-walls.
- Electromechanical control panel.
- Electrical protections, rotation speed & reverse phase controls.
- · Low- water sensor protection.
- Supplied w/expansion valve, solenoid valve, pressure regulating valve (KVP), heat exchanger.
- Drive motor / gear reducer with V-Belt drive.
- Storage bin thermostatic ice level sensor.
- Stainless steel panels in scotch-brite finish, with rounded corners, easy to remove

Accessories & Optional Features (to be specified upon order):

- Ice spout cover
- Ice chute extension 90cm
- Double ice chute 65cm
- Infrared ice sensor (replaces the thermostatic ice level control)
- UV lamp water sanitising system for bacterial control
- ON/OFF manual switch, with weekly programmable timer

MAR 208 Technologies







	24h 10°C 50°F 10°C 50°F 50°F
	THICK ICE THIN ICE
	2 mm + 1 mm
	[kg] [lb] [kg] [lb]
MAR 208	1650 3630 1850 4065



[WxDxH inches] 52 3/16 x 33 9/16 x 20 8/16





Residual water content 2%

Ice scales are the coldest form of ice. Formed at -6° to -12°Celsius, they are very dry, containing less than 2% residual water. Scales look like fragments of glass, have an irregular shape and a thickness that can be adjusted at 1 or 2 mm.

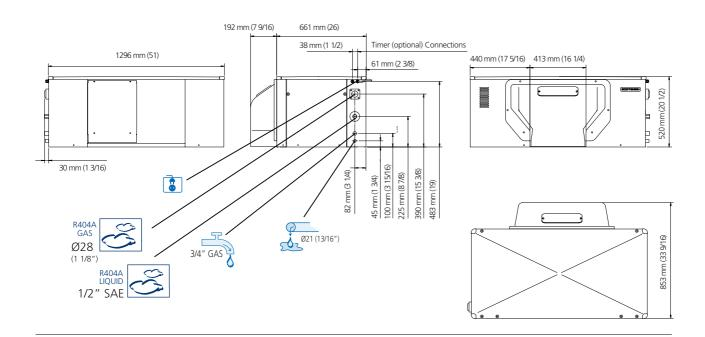


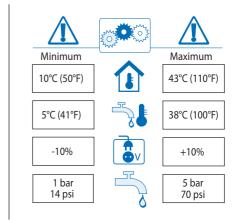


MAR208

Other models in this range:
MAR 78 - MAR 108 - MAR 128
MAR 308
Compact versions:
MAR 56 - MAR 76 - MAR 106 - MAR 126
MAR 206 - MAR 306

Scale Ice Maker Units up to 1850 kg





		R404A/R507 (T ev: -20°C or -4°F; T cond. +40°C or 104°F)						- P	
	[V/Hz/ph]	[W]	[Btu/h]	[W]	[A]	[kg]	[lb]	[kg]	[lb]
MAR 208	400/50/3N	9850	33589	370	1.2	200	440	224	493

Scotsman